

ISSN 2320-7078 JEZS 2014; 2 (5): 72-90 © 2014 JEZS Received: 24-08-2014 Accepted: 19-09-2014

Rafael M. Picardal

College of Fisheries and Aquatic Sciences, Western Philippines University

Roger G. Dolorosa

College of Fisheries and Aquatic Sciences, Western Philippines University

Correspondence: Roger G. Dolorosa College of Fisheries and Aquatic Sciences,

Sciences, Western Philippines University Puerto Princesa City 5300 Philippines Email: rogerdolorosa@yahoo.com

Journal of Entomology and Zoology Studies

Available online at www.entomoljournal.com

The molluscan fauna (gastropods and bivalves) and notes on environmental conditions of two adjoining protected bays in Puerto Princesa City, Palawan, Philippines

Journal of

Entomology and

Zoology Studies

E

Ζ

Rafael M. Picardal and Roger G. Dolorosa

Abstract

With the rising pressure of urbanization to biodiversity, this study aimed to obtain baseline information on species richness of gastropods and bivalves in two protected bays (Turtle and Binunsalian) in Puerto Princesa City, Philippines before the establishment of the proposed mega resort facilities. A total of 108 species were recorded, (19 bivalves and 89 gastropods). The list includes two rare miters, seven recently described species and first record of *Timoclea imbricata* (Veneridae) in Palawan. Threatened species were not encountered during the survey suggesting that both bays had been overfished. Turtle Bay had very low visibility, low coral cover, substantial signs of ecosystem disturbances and shift from coral to algal communities. Although Binunsalian Bay had clearer waters and relatively high coral cover, associated fish and macrobenthic invertebrates were of low or no commercial values. Upon the establishment and operations of the resort facilities, follow-up species inventories and habitat assessment are suggested to evaluate the importance of private resorts in biodiversity restoration.

Keywords: Binunsalian Bay, bivalves, gastropods, Palawan, species inventory, Turtle Bay

1. Introduction

Gastropods and bivalves are among the most fascinating groups of molluscs that for centuries have attracted hobbyists, businessmen, ecologists and scientists among others from around the globe. Gastropods and bivalves with high economic importance are widely cultivated ^[1, 2]. Pearl oyster culture and pearl farming is a multi-million dollar industry ^[3, 4]. Some species (e.g. *Tectus niloticus*) used in the production of pearl buttons had been transplanted outside their natural range of distribution ^[5, 6], while efforts to restore the populations of overharvested species are widely undertaken ^[7-10] to satisfy the rapidly increasing demands in the global market.

Ecologically, the importance of molluscs cannot be underestimated. Grazing gastropods can control ephiphytic and macro algal bloom ^[11-15]. Under laboratory condition, 20,000 juveniles of hatchery produced gastropod *Tectus (Trochus) niloticus* of 4 - 7 mm in diameter can consume sessile diatoms covering an area of 6.5 m² within a week ^[16]. Bivalves as filter feeders can help purify silted marine waters ^[17].

Although molluscs are of huge importance to the ecosystem and the society, not much is known about the gastropods and bivalves of Turtle and Binunsalian Bays in Puerto Princesa City, Province of Palawan, the Philippines. Both bays were declared as marine sanctuaries by the City Government of Puerto Princesa in 1992 ^[18], but uncontrolled fishing activities could have heavily impacted its molluscan fauna, a similar case for many paper marine sanctuaries in the country ^[19].

Both bays are the proposed sites of a world class resort that any disturbance during the construction stage and operational phase may have a long term effect on the composition and abundance of these species. This study which sought to document the species richness of molluscs (gastropods and bivalves) and provide notes on ecological conditions of Turtle and Binunsalian Bays may serve as basis in proposing relevant conservation measures and could be used as baseline in monitoring the impacts of any management interventions.

2. Materials and Methods

The study was conducted in Turtle and Binunsalian Bays, Puerto Princesa City, Palawan, Philippines (Figure 1). There was a reconnaissance survey on 23 June 2014 to have a clear picture of each site in terms of habitat and presence of gastropods and bivalves. Examined areas during the reconnaissance period were limited to shallow habitats with corals and seaweeds. Between 27 June – 1 July 2014, night sampling activities at different sites were conducted by dredging at sandy-rubble and muddy habitats. During sampling, a fish finder was used to avoid dredging over coral reefs and sea grass beds which can both damage the dredge and the reef ecosystems. Total dredging time was 12 h in Turtle Bay and 6 h in Binunsalian Bay. The obtained samples were identified based on various references ^[20-23]. We sought the opinions of experts in confirming the identities of some tentatively identified species.



Fig 1: The sampling sites in Turtle and Binunsalian Bays in Palawan, Philippines (source: Google Earth).

3. Results and Discussion

3.1. Species Richness

A total of 108 species of bivalves and gastropods were recorded in Turtle and Binunsalian Bays. Of these, 19 species were bivalves belonging to nine families (Table 1, Figure 2). A total of 89 gastropod species belonging to 24 families were also recorded (Table 2, Figures 3-6).

The number of bivalve species in Turtle Bay is higher (17 species) than in Binunsalian Bay (3 species). Such high

number could be associated with the turbid waters of Turtle Bay which supply the required food of bivalves plus an added benefit of concealment from shellfish collectors. However, out of 19 bivalve species, only four (21%) are utilized as food. Notably, a few large (~20 cm) *Atrina vexillum* (Pinnidae), *Chama lazarus* (Spondylidae), *Decatopecten radula* (Pectinidae) and *Maleus maleus* (Isognomonidae) were noted within Turtle Bay. Only the *Timoclea costellifera* (Veneridae) occurred in both bays.

As for gastropods, only 27 species were recorded in Turtle Bay while 65 species in Binunsalian Bay. In spite of such high number, only six (6.7%) of the 89 gastropod species are

utilized for local consumption. These commercially exploited species were also low in numbers. Only one or two individuals per commercially exploited species were encountered during the survey. Only three gastropod species: *Canarium urceus* (Strombidae), *Vexillum exasperatum* (Costellariidae) and *Monetaria moneta* (Cypraeidae) occurred in both bays.

Taking into account the total number (108 species) of bivalve and gastropod species, lesser number (42 or 39%) were recorded in Turtle Bay than in Binunsalian Bay (64 or 59%). Such could be related to the wide sandy area in Binunsalian Bay which directly faces the open sea.

Table 1: List of bivalves encountered in Turtle (TB) and Binunsalian (BB) Bays, Puerto Princesa City, Palawan, Philippines.

Family	No.	Species	ТВ	BB
Arcidae	1	Anadara uropigimelana (Bory St. Vincent, 1824)	✓	
Isognomonidae	2	Isognomon isognomum (Linnaeus, 1758)	✓	
	3	Malleus malleus (Linnaeus, 1758)	✓	
Mytilidae	4	Septifer excisus (Weigmann, 1837)	✓	
	5	Decatopecten radula (Linnaeus, 1758)	✓	
Pectinidae	6	Juxtamusium coudeini (Bavay, 1903)		✓
	7	Bractechlamys vexillum (Reeve, 1853)		✓
Pinnidae	8	Atrina vexillum (Born, 1778)	✓	
Spondylidae	9	Chama lazarus Linnaeus, 1758	✓	
Tellinidae	10	Tellin sp1 (white)	✓	
	11	Tellin sp2 (red)	✓	
	12	Fulvia subquadrata Vidal & Kirkendale, 2007	✓	
Veneridae	13	Fulvia colorata Vidal & Kirkendale, 2007	✓	
	14	Lioconcha fastigiata (G. B. Sowerby II, 1851)	✓	
	15	Vasticardium elongatum enode (G. B. Sowerby II, 1840)	✓	
	16	Timoclea costellifera (Adams & Reeve, 1850)	✓	✓
	17	Paphia textile (Gmelin, 1791)	✓	
	18	Timoclea imbricata (G. B. Sowerby II, 1853)	✓	
Corbulidae	19	Corbula tunicata Reeve, 1843	✓	
Subtotal	19		17	3
Percentage			89	16

Table 2: List of gastropods encountered in Turtle (TB) and Binunsalian (BB) Bays, Puerto Princesa City, Palawan, Philippines.

Family	No.	Species	ТВ	BB
Acteonidae	20	Pupa affinis (A. Adams, 1855)		√
Duratinidae	21	Phos vandenberghi (Fraussen & Poppe, 2005)		√
Buccinidae	22	Pollia fumosa (Dillwyn, 1817)	✓	
Bullidae	23	Bulla vernicosa (Gould, 1859)		✓
Cancellariidae	24	Scalptia articularis (G. B. Sowerby I, 1832)		√
Q	25	Rhinoclavis aspera (Linnaeus, 1758)		✓
Cerithidae	26	Rhinoclavis longicaudata (A. Adams & Reeve, 1850)	✓	
Columbellidae	27	Mitrella floccata hanleyi (Deshayes, 1863)		✓
	28	Conus arenatus Hwass, in Bruguiere, 1792		✓
	29	Conus magus Linnaeus, 1758		✓
Conidae	30	Conus thalassiarchus G. B. Sowerby I, 1834		✓
Conidae	31	Conus quercinus [Lightfoot], 1786		✓
	32	Conus eburneus Hwass in Bruguière, 1792		✓
	33	Conus tessulatus Born, 1778		✓
	34	Vexillum amandum (Reeve, 1845)	✓	
Costellariidae	35	Vexillum angustissimum (E. A. Smith, 1903)		✓
	36	Vexillum collinsoni (A. Adams, 1864)		✓
	37	Vexillum coronatum (Helbling, 1779)		✓
	38	Vexillum dilectissimum (Melvill & Sykes, 1899)		✓
	39	Vexillum exasperatum (Gmelin, 1791)	✓	✓
	40	Vexillum formosense (G. B. Sowerby III, 1889)	✓	
	41	Vexillum gruneri (Reeve, 1844)	✓	
	42	Vexillum michaui (Crosse & P. Fischer, 1864)	✓	
	43	Vexillum pelaezi Poppe, Tagaro & Salisbury, 2009	l l	✓

	44	Vexillum perrieri (Dautzenberg, 1929)		∽
	45	Vexillum scitulum (A. Adams, 1853)		v
	46	Vexillum spicatum (Reeve, 1845)		v
	47	Vexillum vibex (A. Adams, 1853)	✓	
	48	Vexillum virgo (Linnaeus, 1767)	✓	
	49	Vexillum xenium Pilsbry, 1921		,
	50	Erosaria labrolineata (Gaskoin, 1849)		,
	51	Palmadusta contaminata contaminata (Sowerby I, 1832)		,
	52	Palmadusta ziczac (Linnaeus, 1758)		,
Cypraeidae	53	Purpuradusta gracilis (Gaskoin, 1849)	✓	
Cypraelaae	54	Monetaria moneta (Linnaeus, 1758)		,
	55	Cypraea tigris (Linnaeus, 1758)	· ·	
	56	Lyncina vitellus (Linnaeus, 1758)	· · · · · · · · · · · · · · · · · · ·	
Epitoniidae	57		↓	
Epitoiniuae	58	Epitonium alata (Sowerby II, 1844)	•	
Haminoeidae		Atys naucum (Linnaeus, 1758)		
	59	Aliculastrum cylindricum (Helbling, 1779)		1
	60	Domiporta carnicolor (Reeve, 1844)		•
	61	Domiporta filaris (Linnaeus, 1771)		,
	62	Imbricaria conularis (Lamarck, 1811)	✓	
	63	Imbricaria olivaeformis (Swainson, 1821)		,
Mitridae	64	Mitra maesta (Reeve, 1845)		,
	65	Scabricola alabaster (Sowerby, 1900)		,
	66	Scabricola ocellata (Swainson, 1831)		,
	67	Ziba bacillum (Lamarck, 1811)		,
	68	Ziba verrucosa foveolata (Dunker, 1863)		
	69	Hexaplex cichoreum (Gmelin, 1791)	✓	
Muricidae	70	Drupella margariticola (Broderip, in Broderip & Sowerby, 1833)		,
	70	Nassarius gemmuliferus (A. Adams, 1852)	✓	<u> </u>
	71		∨	
Nassariidae		Nassarius bicallosus (E. A. Smith, 1876)	✓	
	73	Nassarius coronatus (Bruguière, 1789)		
	74	Nassarius sp.	✓	
	75	Natica buriasiensis Récluz, 1844		1
Naticidae	76	Mammilla melanostoma (Gmelin, 1791)		,
	77	Tectonatica venustula (Philippi, 1851)	✓	
	78	Eunaticina papilla (Gmelin, 1791)	✓	
01: 11	79	Oliva carneola (Gmelin, 1791)		,
Olividae	80	Olivella fulgurata A. (Adams & Reeve, 1850)		,
Pyramidellidae	81	Syrnola fasciata (Jickeli, 1882)		,
Ranellidae	82	Ranularia gutturnia (Röding, 1798)	1	,
	84	Canarium erythrinum (Dillwyn, 1817)		,
	85	Canarium urceus (Linnaeus, 1758)	✓	— ,
	86	Conomurex luhuanus (Linnaeus, 1758)		
	87			
		Dolomena pulchella (Reeve, 1851)		<u> </u>
a	88	Dolomena variabilis (Swainson, 1820)		,
Strombidae	89	Euprotomus bulla (Röding, 1798)		<u> </u>
	90	Lambis lambis (Linnaeus, 1758)	✓	
	91	Lentigo pipus (Röding, 1798)		<u> </u>
	92	Terebellum terebellum (Linnaeus, 1758)		•
	93	Terestrombus fragilis (Röding, 1798)	✓	
	94	Varicospira crispata (G. B. Sowerby II, 1842)	✓	
Terebridae	95	Hastulopsis pertusa (Born, 1778)		,
	96	Hastulopsis suspensa (E. A. Smith, 1904)		,
	97	Myurella kilburni (R. D. Burch, 1965)	1	,
	98	Strioterebrum arabellum (Thiele, 1925)		,
	99	Terebra funiculata (Hinds, 1925)		
	100	Terebra subulata (Linnaeus, 1767)		
	100	Rossiteria pseudonucleolus (Poppe, Tagaro & Dekker, 2006)		
	101	Monilea belcheri (Philippi, 1849)		
Trochidae	-			
	103	Jujubinus geographicus Poppe, Tagaro & Dekker, 2006		`
	104	Pseudominolia tramieri Poppe, Tagaro & Dekker, 2006		`
Turridae	105	Lophiotoma leucotropis (A. Adams & Reeve, 1850)		`
	106	Lophiotoma acuta (Perry, 1811)		۰
Vassidae	107	Vasum tubiferum (Anton, 1838)	✓	
Xenophoridae	108	Xenophora cerea (Reeve, 1845)		,
Subtotal	89		27	6
	1 1		30	7
	1			
TOTAL	108		44	- 6




Fig 2: The bivalves of Turtle and Binunsalian Bays. 1. Anadara uropigimelana, 2. Isognomon isognomum, 3. Maleus maleus, 4. Septifer excisus, 5. Decatopecten radula, 6. Juxtamusium coudeini, 7. Bractechlamys vexillum.

The finding of the rare species *Timoclea imbricata* (Veneridae) in Turtle Bay, and *Vexillum vibex* and *Scabricola alabaster* (Mitridae) in Binunsalian Bay implies the presence of unique niches in both bays and the potential use of these species as ecological indicators. This is also the first record of *T. imbricata* in Palawan. In addition, the list includes seven species that have been only described between 2005 and 2009: *Fulvia subquadrata, Fulvia colorata* (Veneridae); *Phos vandenberghi* (Buccinidae); *Vexillum pelaezi* (Costellariidae); *Rossiteria pseudonucleolus, Jujubinus geographicus*,

Psudominolia tramieri (Trochidae) (Tables 1 and 2). Such continued discovery is suggesting that many species are yet unknown to science. The number of species in the current list is expected to increase with continued exploration and documentation of gastropods and bivalves in both bays.

The combined number of species (108 species) from Turtle and Binunsalian Bays were higher than those recorded from the mangrove and estuarine (65 species) areas of Iwahig River ^[24] but fewer compared with the more than 200 species in offshore Tubbataha Reefs ^[25]. Unregulated harvesting can

significantly affect the population of harvested species. For example, poaching in Tubbataha Reefs had significantly reduced the populations of the reef gastropod *Tectus (Trochus) niloticus* ^[26, 27]. In Iwahig River, the abundance of the mangrove clam *Polymesoda erosa* is lower in open accessed areas compared to areas under the jurisdiction of the Iwahig Penal Farm ^[28]. In Turtle and Binunsalian Bays, the reefs appeared to have been stripped with commercially important macrobenthic invertebrates. Threatened species such as giant clams, topshells, sea cucumbers, tritons and helmet conchs were not encountered, suggesting a relatively low abundance in the area. With such low number of commercially important gastropods and bivalves (10 species or 9.3% of the total species), it is clear that both bays were overfished ^[29], and shares the same condition of the so many paper marine sanctuaries in the country ^[19]. This justifies the need to strengthen/revise the conservation schemes employed following the declaration of both bays as marine sanctuary more than two decades ago.



Fig 3: The bivalves of Turtle and Binunsalian Bays. 8. Atrina vexillum, 9. Chama lazarus, 10. Tellin sp. 1 (white), 11. Tellin sp. 2 (red) 12. Fulvia subquadrata, 13. Fulvia colorata.

3.2. Notes on Environmental Conditions

The water in Turtle Bay was generally turbid (~1-3 m visibility) making it difficult to find the molluscs during the reconnaissance survey. Dredging was difficult at the inner shallow areas having deep muddy substrate. Such could be due to soil erosion from the surrounding agricultural sloping fields and inadequate water exchange because of small bay opening. Hard coral cover at the reef crest was generally low (~10%). There were lots of broken coral colonies and patches of rubble. This condition could have been caused by anchors of fishing boats that seek shelter during the day and in times of bad weather. There appears a high nutrient load as manifested by many coral colonies being gradually overtaken by green algae such as *Halimeda* spp. and *Caulerpa* spp. There were also some bleached corals. By contrast, Binunsalian Bay had clearer (~5-8 m visibility) water possibly because of its rocky-

sandy coastline and wide opening which directly flushes the silted water towards the Sulu Sea. Live coral cover was high (~50%) yet devoid of commercially important fishes, gastropods, bivalves and echinoderms. Not a single rock boring giant clams were noted suggesting high level of exploitation. Giant clams, topshells and other macrobenthic reef invertebrates can be very visible in successfully managed protected areas ^[9, 30, 31].

Measures to rehabilitate the damaged reefs ^[32] to restore the lost ecological and economic values ^[33] must be set in place. To hasten the recovery of lost species, reintroduction maybe considered as the first option ^[5, 6, 10, 34, 35]. The restoration of biodiversity through effective partnership among the local government units, private entities and academe ^[9, 36-38] can benefit the adjacent open accessed areas through spill-over effects ^[39-41].




Fig 4: The bivalves of Turtle and Binunsalian Bays. 14. Lioconcha fastigiata, 15. Vasticardium elongatum enode, 16. Timoclea costellifera.




Fig 5: The bivalves of Turtle and Binunsalian Bays. 17. Paphia textile, 18. Timoclea imbricata, 19. Corbula tunicata.




Fig 6: The gastropods of Turtle and Binunsalian Bays. 20. Pupa affinis, 21. Phos vandenberghi, 22. Pollia fumosa, 23. Bulla vernicosa, 24. Scalptia articularis, 25. Rhinoclavis aspera, 26. Rhinoclavis longicaudata, 27. Mitrella floccata hanleyi.




Fig 7: The gastropods of Turtle and Binunsalian Bays. 28. Conus arenatus, 29. Conus magus, 30. Conus thalassiarchus, 31. Conus quercinus, 32. Conus eburneus, 33. Conus tessulatus.



Fig 8: The gastropods of Turtle and Binunsalian Bays. 34. Vexillum amandum, 35. Vexillum angustissimum, 36. Vexillum collinsoni, 37. Vexillum coronatum, 38. Vexillum dilectissimum, 39. Vexillum exasperatum.




Fig 9: The gastropods of Turtle and Binunsalian Bays. 40. *Vexillum formosense*, 41. *Vexillum gruneri*, 42. *Vexillum michaui*, 43. *Vexillum pelaezi*, 44. *Vexillum perrieri*, 45. *Vexillum scitulum*, 46. *Vexillum spicatum* 47. *Vexillum vibex*, 48. *Vexillum virgo*, 49. *Vexillum xenium*.




Fig 10: The gastropods of Turtle and Binunsalian Bays. 50. Erosaria labrolineata, 51. Palmadusta contaminata contaminata, 53. Purpuradusta gracilis, 54. Monetaria moneta, 55. Cypraea tigris, 56. Lyncina vitellus.




Fig 11: The gastropods of Turtle and Binunsalian Bays. 57. Epitonium alata, 58. Atys naucum, 59. Aliculastrum cylindricum, 60. Domiporta carnicolor, 61. Domiporta filaris, 62. Imbricaria conularis, 63. Imbricaria olivaeformis, 64. Mitra maesta, 65. Scabricola alabaster, 66. Scabricola ocellata, 67. Ziba bacillum, 68. Ziba verrucosa foveolata.




Fig 12: The gastropods of Turtle and Binunsalian Bays. 69. Hexaplex cichoreum, 70. Drupella margariticola, 71. Nassarius gemmuliferus, 72. Nassarius bicallosus, 73. Nassarius coronatus, 74. Nassarius sp., 75. Natica buriasiensis, 76. Mammilla melanostoma, 77. Tectonatica venustula, 78. Eunaticina papilla.




Fig 13: The gastropods of Turtle and Binunsalian Bays. 79. Oliva carneola, 80. Olivella fulgurata, 81. Syrnola fasciata, 82. Ranularia gutturnia, 83. Turritriton labiosus, 84. Canarium erythrinum, 85. Canarium urceus, 86. Conomurex luhuanus, 87. Dolomena pulchella.




Fig 14: The gastropods of Turtle and Binunsalian Bays. 88. Dolomena variabilis, 89. Euprotomus bulla, 90. Lambis lambis, 91. Lentigo pipus, 92. Terebellum terebellum, 93. Terestrombus fragilis, 94. Varicospira crispata, 95. Hastulopsis pertusa, 96. Hastulopsis suspense, 97. Myurella kilburni, 98. Strioterebrum arabellum, 99. Terebra funiculata, 100. Terebra subulata.




Fig 15: The gastropods of Turtle and Binunsalian Bays. 101. Rossiteria pseudonucleolus, 102. Monilea belcheri, 103. Jujubinus geographicus, 104. Pseudominolia tramieri, 105. Lophiotoma leucotropis, 106. Lophiotoma acuta, 107. Vasum tubiferum, 108. Xenophora cerea.

4. Acknowledgement

We are thankful to the management of Kamia Bay Resort, Seven Seas Corporation and the Western Philippines University for the logistical support. Thanks to the comments and suggestions of Dr. Lota A. Creencia on the early draft of this paper.

5. References

- 1. Chalermwat K, Szuster BW, Flaherty M. Shellfish aquaculture in Thailand. Aquaculture Economics & Management, 2003; 7(3-4):249-261.
- 2. Caturano S, Glanz LS, Smith DC, Tsomides L, Moring 6.

JR. Shellfish Mariculture: The Status of Mussel Power in Maine, in Fisheries. 1988, Taylor & Francis. 18-21.

- 3. Gervis MH, Sims NA. The Biology and Culture of Pearl Oysters (Bivalvia: Pteriidae), in ICLARM Studies and Reviews. 1992, ICLARM: Manila. 49.
- Victor ACC, Chellam A, Dharmaraj S, Velayudhan TS. Manual on Pearl Oyster Seed Production, Farming and Pearl Culture, ed. V.K. Pillai. 1995 Cochin: Devaraj, M. 60.
- Gillett B. Pacific Islands trochus introductions. SPC Trochus Information Bulletin, 1993; 2:13-16.
 - Gillett R. The 1989 transplantation of trochus to Tokelau

and Tuvalu. 1989, FAO/UNDP: Suva, Fiji.

- 7. Bell JD, Rothlisherg PC, Munro JL, Loneragan NR, Nash WJ, Ward RD, Andrew NL. Restocking and stock enhancement of marine invertebrate fisheries, in Advances in Marine Biology, A.J. Southward, C.M. Young, and LA Fuiman, Editors 2005, 374.
- 8. Gomez ED, Mingoa-Licuanan SS. Achievements and lessons learned in restocking giant clams in the Philippines. Fisheries Research, 2006; 80(1):46-52.
- 9. Dumas P, Jimenez H, Leopold M, Petro G, Jimmy R. Effectiveness of village-based marine reserves on reef invertebrates in Emau, Vanuatu. Environmental Conservation, 2010; 37(3):364-372.
- Dolorosa RG, Grant A, Gill JA. Translocation of Wild Trochus niloticus: Prospects for Enhancing Depleted Philippine Reefs. Reviews in Fisheries Science, 2013; 21(3-4):403-413.
- 11. Pace ML, Shimmel S, Darley WM. The effect of grazing by a gastropod, Nassarius obsoletus, on the benthic microbial community of a salt marsh mudflat. Estuarine and Coastal Marine Science, 1979; 9(2):121-134.
- Geller JB. Gastropod grazers and algal colonization on a rocky shore in northern California: the importance of the body size of grazers. Journal of Experimental Marine Biology and Ecology, 1991; 150(1):1-17.
- 13. Jernakoff P, Nielsen J. The relative importance of amphipod and gastropod grazers in *Posidonia sinuosa* meadows. Aquatic Botany, 1997; 56(3-4):183-202.
- 14. Jenkins SR, Hartnoll RG. Food supply, grazing activity and growth rate in the limpet Patella vulgata L.: a comparison between exposed and sheltered shores. Journal of Experimental Marine Biology and Ecology, 2001; 258(1):123-139.
- 15. Hily C, Connan S, Raffin C, Wyllie-Echeverria S. *In vitro* experimental assessment of the grazing pressure of two gastropods on *Zostera marina* L. ephiphytic algae. Aquatic Botany 2004; 78(2):183-195.
- 16. Dwiono SAP, Makatipu PC, Pradina. A hatchery for the topshell (T. niloticus) in eastern Indonesia, in Trochus: Status, Hatchery Practice and Nutrition, CL Lee and PW Lynch, Editors. 1997, Australian Centre for International Agricultural Research: Canberra, Australia 33-37.
- 17. Greenberg P. How mussel farming could help to clean foul waters, in Yale Environment 360. Yale School of Forestry and Environmental Studies.
- Cervancia M, Delgado J, Samoza J, Oja I, Factor G, Caseñas MT *et al.* Coastal resource assessment of Turtle Bay Marine Sanctuary, Bgys. Luzviminda and Mangingisda, Puerto Princesa City, 2012, 21.
- 19. Pollnac RB, Crawford BR, Gorospe MLG. Discovering factors that influence the success of community-based marine protected areas in the Visayas, Philippines. Ocean & Coastal Management, 2001 44(11-12):683-710.
- 20. Springsteen FJ, Leobrera FM. Shells of the Philippines. Philippines: Carfel Shell Museum, 1986.
- Abbott RT, Dance SP. Compendium of Seashells 2000; Odyssey Publishing, USA.
- 22. Hardy E. Hardy's Internet Guide to Marine Gastropods. Release www.gastropods.com. 2014.
- 23. WoRMS. World Register of Marine Species. 2014; Available from: http://www.marinespecies.org/.
- 24. Dolorosa RG, Dangan-Galon F. Gastropods and bivalves of Iwahig River estuary in Palawan, the Philippines in pres
- 25. Dolorosa RG, Picardal RM, Conales SF. Gastropods and

bivalves of Tubbataha Reefs Natural Park, Philippines. in pres.

- 26. Dolorosa RG, Songco AM, Calderon V, Magbanua, Matillano JA. Population structure and abundance of Trochus niloticus in Tubbataha Reefs Natural Park, Palawan, Philippines with notes on poaching effects. Vol 15, SPC Trochus Information Bulletin, 2010, 17-23.
- 27. Jontila JBS, Gonzales BJ, Dolorosa RG. Effects of poaching on Topshell Tectus niloticus population of Tubbataha Reefs Natural Park, Palawan, Philippines. The Palawan Scientist, 2014; 6:14-27.
- 28. Dolorosa RG, Dangan-Galon F. Population dynamics of mangrove clam Polymesoda erosa in Iwahig River, Palawan, Philippines. in pres.
- 29. Ablan MCA, McManus JW, Viswanatha K. Indicators for management of coral reefs and their applications to marine protected areas. Naga, WorldFish Center Quarterly, 2004; 27(1 & 2):31-39.
- Dolorosa RG, Schoppe S. Focal benthic mollusks (Mollusca: Bivalvia and Gastropoda) of selected sites in Tubbataha Reefs National Marine Park, Palawan, Philippines. Science Diliman, 2005; 17(2):1-10.
- Dolorosa RG, Jontila JBS. Notes on common macrobenthic reef invertebrates of Tubbataha Reefs Natural Park, Philippines. Science Diliman, 2012; 24(2):1-11.
- Shaish L, Levy G, Katzir G, Rinkevich B. Coral Reef Restoration (Bolinao, Philippines) in the Face of Frequent Natural Catastrophes. Restoration Ecology, 2010; 18(3): 85-299.
- Moberg F, Folke C. Ecological goods and services of coral reef ecosystems. Ecological Economics, 1999; 29(2):215-233.
- 34. Nash WJ. Trochus in Nearshore Marine Resources of the South Pacific: Information for Fisheries Development and Management, A. Wright and L Editors. Hill, Institute of Pacific Studies, Suva and International Centre for Ocean Development, Canada, 1993, 451-496.
- 35. Cabaitan PC, Gomez ED, Aliño PM. Effects of coral transplantation and giant clam restocking on the structure of fish communities on degraded patch reefs. Journal of Experimental Marine Biology and Ecology, 2008; 357(1):85-98.
- 36. Alcala AC. Community-based coastal resource management in the Philippines: a case study. Ocean and Coastal Management, 1998; 38(2):179-186.
- Svensson P, Rodwell LD, Attrill MJ. The perceptions of local fishermen towards a hotel managed marine reserve in Vietnam. Ocean & Coastal Management, 2010; 53(3):114-122.
- Svensson P, Rodwell LD, Attrill MJ. Hotel managed marine reserves: A willingness to pay survey. Ocean & Coastal Management, 2008; 51(12):854-861.
- 39. Abesamis RA, Russ GR. Density-dependent spillover from a marine reserve: Long-term evidence. Ecological Applications, 2005; 15(5):1798-1812.
- Maliao RJ, Webb EL, Jensen KR. A survey of stock of the donkey's ear abalone, Haliotis asinina L. in the Sagay Marine Reserve, Philippines: evaluating the effectiveness of marine protected area enforcement. Fisheries Research, 2004; 66(2-3):343-353.
- 41. Russ GR, Alcala AC, Maypa AP, Calumpong HP, White AT. Marine reserve benefits local fisheries. Ecological Applications, 2004; 14(2):597-606.